

3 good reasons to use the hydraulic nuts from NTN SNR

- The most professional tool to provide the drive up force required
- Precise and reliable adjustment of radial bearing clearance
- Cost effective, easy to use and secure, it will reduce your down time



HMV technical data

NTN SNR HYDRAULIC NUT MUST FOR MOUNTING / DISMOUNTING

Distributed by:

CMT GmbH Kalthofs Park 8 58285 Gevelsberg www.cmt.gmbh info@cmt.gmbh +49-2332-5510500

NTN-SNR ROULEMENTS - 1 rue des Usines - 74000 Annecy RCS ANNECY B 325 821 072 - Code APE 2815Z - Code NACE 28.15









NTN-SNR HYDRAULIC NUTS A MUST FOR MOUNTING / **DISMOUNTING**

your spherical roller bearings with tapered bore





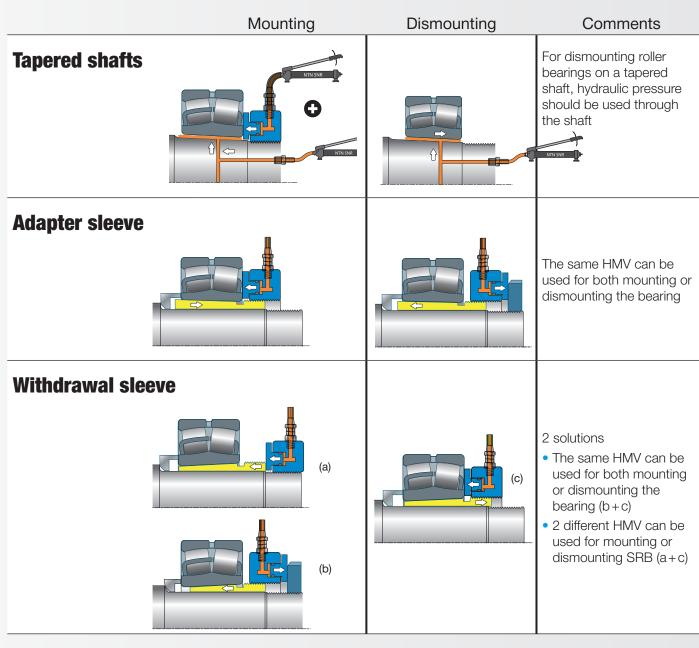
www.ntn-snr.com

With You

NTN. SNR. With You

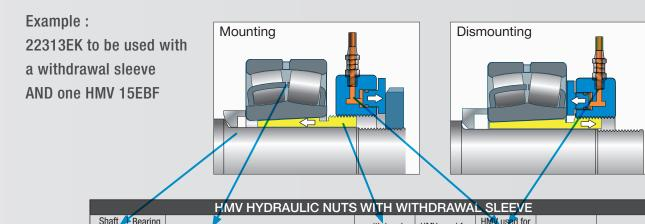
Assemble or disassemble your spherical roller bearings with HMV in only 3 steps.







Using the selection tables available on request (overview here below)





		HV	//V HYDRAL	JLIC NUTS	WITH WI	ΓHDRAWA	L SLEEVE		
Shaft / diametre (mm)	Bearing bore (mm)	SRB			withdrawl Sleeve	HMV used for mounting	HMW used for mounting + dismounting	Locknuts	Washer
60	65	21313 VK	22213 EK		AH 313	HMV12 EBF	HMV15 EBF	14440	140.40
					AH313G		HMV14 EBF	KM12	MB12
		22313 EK			AH 2313		HMV15 EBF		
					AH2313G		HMV14 EBF	KM12	MB12
65	70	21314 EK	22214 VK		AH314	HMV13 EBF	HMV16 EBF		
					AH314G		HMV15 EBF	KM13	MB13
		22314 EK			AHX2314		HMV16 EBF		
					AHX2314G		HMV15 EBF	KM13	MB13
					AH 2314		HMV17 EBF		
		239/950VK			A0H39/950		HMV200 EBF		i
900	950	230/950 EK			AH30/950	HMV180 EBF	HMV200 EBF		
					A0H30/950		HMV200 EBF	HM30/900	MS30/900
		240/950EK30			A0H240/950		HMV200 EBF	HM30/900	MS30/900

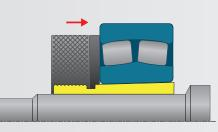


			HMV HYDRA	AULIC NU	TS WITH ADAF	PTER SLEEVE		
Shaft diametre (mm)	Bearing bore (mm)	SRB		Adapter Sleeve	HMV used for mounting + dismounting	Locknuts	Washer	
45	50	21310VK	22210 EK		H310	HMV10 EBF	KM10	MB10
		22310EK			H2310	UININ IO EDL	KM10	MB10
50	55	21311VK	22211 EK		H311	HMV11 EBF	KM11	MB11
		22311EK			H2311	UINIA I I EDL	KM11	MB11
55	60	21312VK	22212 EK		H312	LIMIVA O EDE	KM12	MB12
		22312EK			H2312	HMV12 EBF	KM12	MB12
900	950	239/950 VK	i i		H39/950H		: 	İ
		230/950 EK			H30/950H	HMV190 EBF		
		240/950EK30			H240/950H			
950	1000	230/1000 EK			H30/1000H	LIMWOOD EDE		
		240/1000EK30			H240/1000	HMV200 EBF		

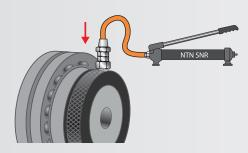


a Screw the HMV on the thread until the bearing and HMV are in contact.

Warning: Do not forget to grease the thread!



b Connect the pump to the HMV.

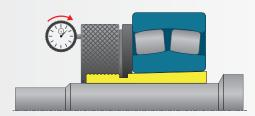


Mount the dial gauge (not included) onto the HMV using the dial gauge holder (supplied with the HMV). Set the gauge to " 0 ".

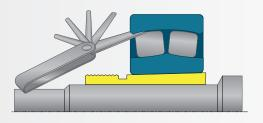




d Activate the pump until you reach the desired displacement of the HMV (value of displacement available on our NTN-SNR catalogue).



- Release pressure on the pump in order for the HMV piston to return to its original position. Remove the HMV carefully.
- f Check with feeler gauges if required clearance is ok.





Tutorial HMV mounting

Technical data concerning the HMV

- HMV nut is supplied with:
- Two hydraulic connection points.
- One quick coupling connection (male) that can be positioned on the front face or on the outside diameter.
- 3 holes in the front face are provided for mounting the dial
- tommy bar.

- Max. permitted HMV 10 EBF to HMV 25 EBF 700 bar operating HMV 26 EBF to HMV 40 EBF 550 bar pressure at max HMV 41 EBF to HMV 60 EBF 450 bar HMV 62 EBF to HMV 100 EBF 400 bar HMV 102 EBF to HMV 120 EBF 350 bar HMV 126 EBF to HMV 200 EBF 300 bar
- Easy handling with eye bolt for nut sizes HMV60 EBF and upward
- Tommy bar supplied and the provision of 4 holes on the outer diameter
- HMV's available in metric and inch sizes (1.967 to 37.410 inch)
- Special sizes on request

Accessories for HMV:

- Dial gauge: 2 sizes available (050 & 100) in order to measure the displacement from 5mm to 10mm
 - Adapter kit for dial gauge: 4 sizes included with the kit





Pump used with HMV

- 3 kits designed to provide the best service to your HMV
- Tool pumps set 700 b 0.3 L for nuts <= HMV 54 EBF
- Tool pumps set 700 b 0.9 L for nuts <= HMV 92 EBF
- Tool pumps set 1500 b 2.5 L for nuts <= HMV 200 EBF

All the kits include:

- pressure gauge
- high quality hose (1.5m for the pump 700 b 0.3 L & 3 m for the 700b 0.9L and 1500b 2.5L)
- 1 quick coupling connection (female)
- supplied with hydraulic oil

To check bearing clearance

- TOOL FEELER GAUGES 100
- TOOL FEELER GAUGES 150 • TOOL FEELER GAUGES 300

Feeler gauge set (length 100, 150, 300 mm)

